

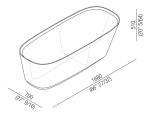
TECH SHEET BATHTUBS NEB AVAS1095



Bathtubs Neb

Benedini Associati, 2018

Bathtub



Finishes



White/dark grey

White/light grey

White



Bathtub in white Cristalplant® biobased or two coloured (exterior in dark grey RAL7021 or light grey RAL7044); with overflow hole, without tap holes; taps can be floor or wall mounted. With waste with cap in white Cristalplant® biobased

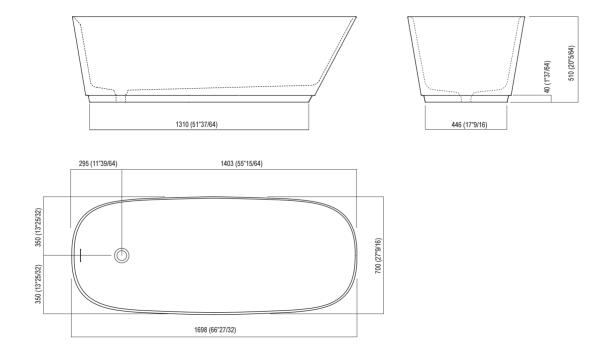
.MET0725C (can also be used for bathtubs on display). For an easier installation of the bathtub we recommend to use the template for the positioning of the waste trap AKITPZVAS. Materials used: Cristalplant® biobased.

Width:	70.0 cm	inches
Height:	51.0 cm	20"5/64 inches
Lenght:	170.0 cm	66"59/64 inches
Capacity:	300.0 l	79 gal
Weight:	76.0 kg	168 lbs
Packaging measurements:	100 x 200 x 82 cm	39"3/8 x 78"3/4 x 32"1/4 inches
Weight with packaging:	168.0 kg	304 lbs





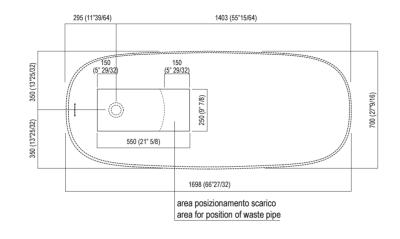
Main dimensions







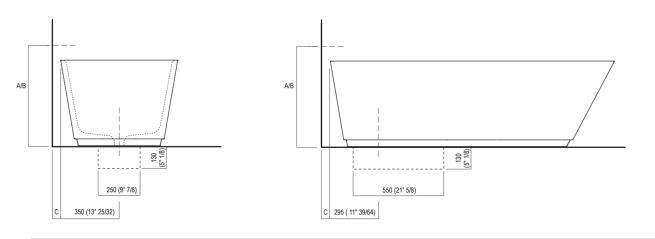
Dimensions for recess







Installation notes: wall mounted tap



		A*	B**	С
FEZ	ARUB050000L, ARUB051000L, ARUB150000C,	660 (25" 63/64)	-	50 (1"31/32)
	ARUB151000C, ARUB190000C, ARUB191000C,			
MEMORY	ARUB1076, ARUB1077, ARUB1040, ARUB1089, ARUB1091	660 (25" 63/64)		150 (5"29/32)
SQUARE	ARUB0932N, ARUB0933N, ARUB1117	-	640 (25" 13/64)	50 (1"31/32)
SQUARE	ARUB1118	660 (25" 63/64)	-	150 (5"29/32)
SEN	ASEN0912V	-	660 (25"63/64)	50 (1"31/32)

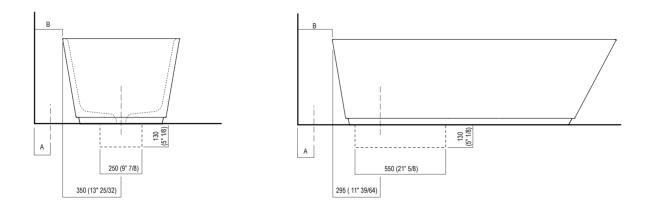
interasse gruppo / axial distance for tap filo inferiore gruppo / Tap's lower edge *

**





Installation notes: floor-mounted t



	А	В
SEN (ASEN0911,ASEN0977)	80 (3"1/8)	130 (5"1/8)
SQUARE (ARUB1112-ARUB1115)	80 (3"1/8)	200 (7"7/8)
FEZ (ARUB140,ARUB141,ARUB145,ARUB147, ARUB170)	80 (3"1/8)	165 (6" 1/2)
MEMORY (ARUB1033, ARUB1078)	80 (3"1/8)	165 (6" 1/2)





Note



La vasca deve essere installata su un pavimento perfettamente piano. The bathtub must be positioned on a flat floor surface.

E' necessario predisporre a pavimento un pozzetto. It is necessary to prepare a recess in the floor.

Evitare di realizzare impianti di riscaldamento nell'area sottostante la vasca. Avoid the installation of floor heating plants in the area under the bathtub.